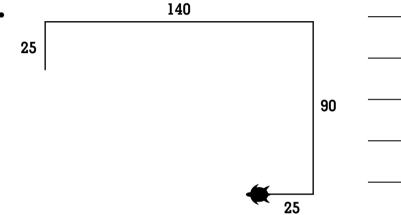
## LogoPaths: Missing Measures (page 1 of 3)

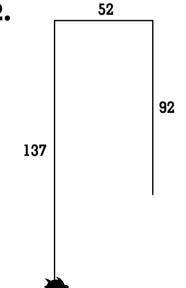
Use the LogoPaths software to draw and then finish each figure to create a rectangle. Record the procedure you used and the perimeter for each rectangle.

1.



Perimeter:

2.

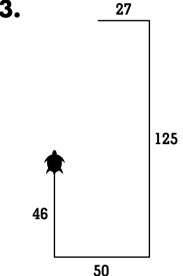


Perimeter:

## LogoPaths: Missing Measures (page 2 of 3)

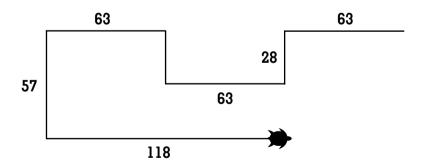
Use the LogoPaths software to draw and then finish each figure. Record the procedure you used and the perimeter for each figure.

3.



Perimeter:

4.

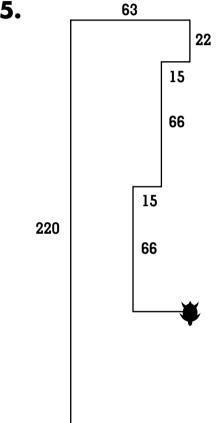


Perimeter:

## LogoPaths: Missing Measures (page 3 of 3)

Use the LogoPaths software to draw and then finish the figure. Record the procedure you used and the perimeter.

**5.** 



Perimeter: